
Annual Key Performance Indicators Report Card, 2010-2011

RIVERSIDE CITY COLLEGE STRATEGIC PLAN 2009-2014



RIVERSIDE CITY COLLEGE VISION AND MISSION



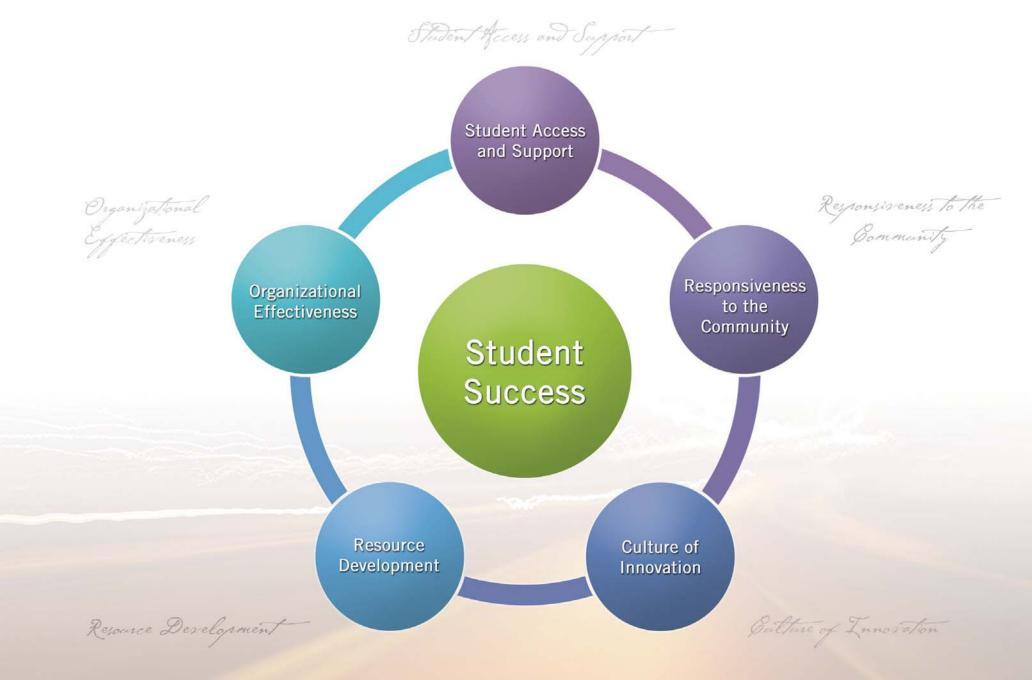
VISION

RCC will attain national recognition as an educational leader through the power of the arts and innovation.

MISSION

Riverside City College provides a high-quality, affordable education, including comprehensive student services, student activities, and community programs, and empowers and supports a diverse community of learners as they work toward individual achievement and life-long learning. To help students achieve their goals, the College offers learning support services, pre-college and transferable courses, and career and technical programs leading to certificates or associate degrees. Based on a learner-centered philosophy, the College fosters critical thinking, develops information and communication skills, expands the breadth and application of knowledge, and promotes community and global awareness.

RIVERSIDE CITY COLLEGE GOALS

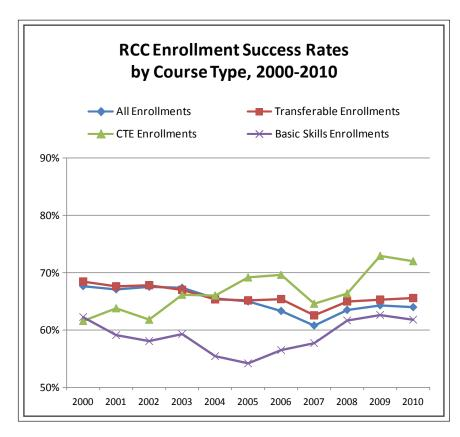


KEY PERFORMANCE INDICATORS

COURSE SUCCESS

Slight Decline Since 2000



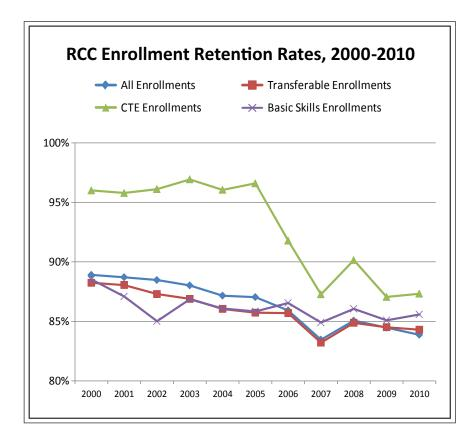


Success rate is calculated as the total of A, B, C, and P grades divided by the total of A, B, C, D, DR, F, I, NP, P, W grades, multiplied by 100. This is the percentage of students who successfully completed the course.

RETENTION

Slight Decline Since 2000





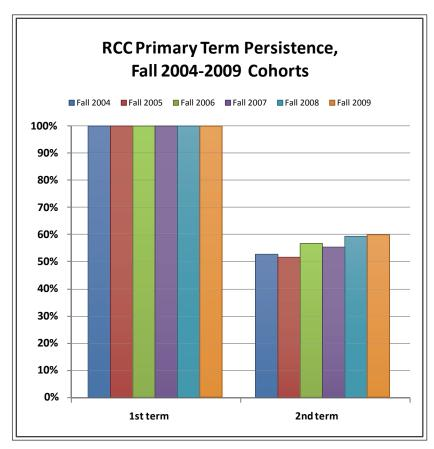
Retention rate is calculated as the total of A, B, C, D, DR, F, I,NP, and P grades divided by the total of A, B, C, D, DR, F, I, NP, P, W grades, multiplied by 100. This is the percentage of students who did not withdraw from the course, regardless of final grade.

KEY PERFORMANCE INDICATORS

PERSISTENCE from Fall to Spring

Slight Increase Since 2004 Measured by Comparing Five Cohorts



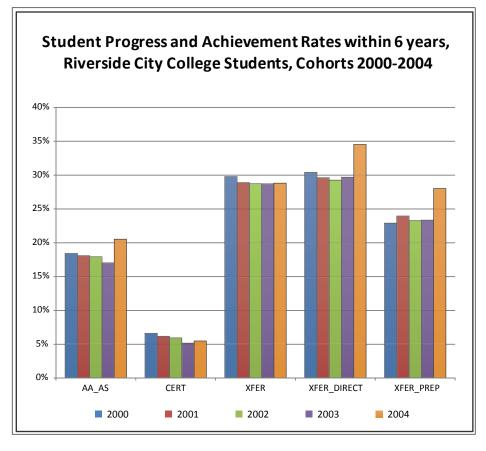


Term-to-Term Persistence for this chart is calculated as the rate of first time students attending and completing a fall term, who subsequently attend the next spring term.

STUDENT PROGRESS AND ACHIEVEMENT

Relatively Stable Since 1999 Allowing Six Years to Goal





A (CERT) Certificate "Intent to Complete" is when a student attempts either an Advanced Occupational or Apprentice level Credit course.

XFER = A Transfer or Degree "Intent To Complete" is a student who attempts a degree applicable credit math or English course.

XFER_Direct = "Transfer Directed" means a student successfully completed at least one transfer-level Math and English course.

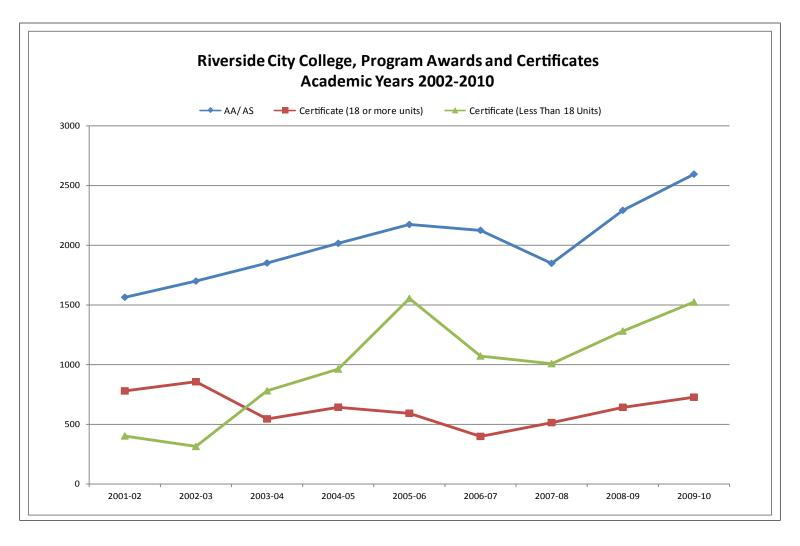
XFER_Prep = "Transfer Prepared" means student successfully completed 60 UC/CSU transferable units with a grade point average of at least 2.0 in those transferable courses.

KEY PERFORMANCE INDICATORS

DEGREES AND CERTIFICATES AWARDED



AA/AS and Certificates of less than 18 units have increased since 2001 Data excludes all Ben Clark enrollments



Note: All "Student Access and Support Strategies" referred to in subsequent pages are designed to positively impact key performance indicators.



4800 Magnolia Avenue Riverside, CA 92506